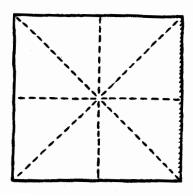
Make your own poppy

You will need: two 12cm squares of red paper; a small piece of black paper or card; a green (or painted) pipe-cleaner; glue; scissors.

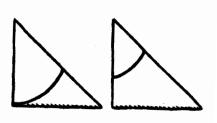
Fold the two squares of red paper into quarters, then diagonally into eighths.





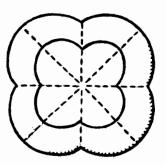
Cut the folded squares along the lines. Unfold the shapes.

Draw curved lines on the two folded squares. Make one bigger than the other.

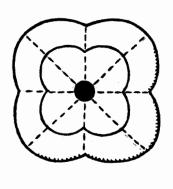


	C
	C
	1-

Glue the smaller shape inside the larger shape.



O Cut a small circle of black paper or card and glue in the centre of the circle.



Glue or tape the pipe-cleaner to the back of the flower.

